Santa Fe College



June 22, 2022

SF SANTA FE

Guiding principles:

- Sound fiscal stewardship
- Forward-thinking
- Shared governance
- Mission Driven / Strategic Plan focused
- Listening / Understanding & Communication



Thank you for your innovation, dedication unwavering commitment to our students

- All SF employees are getting a salary increase.
- Phase II of the Faculty and Chair salary study is being implemented placing faculty and chairs on their individual year of service step.
- Faculty and Chairs will also receive \$500 added to their base and a step increase.
- Adjunct faculty rate is increasing to \$800 per credit hour



Thank you for your innovation, dedication unwavering commitment to our students

- FT administrative, professional and career service employees will receive a 1.5% increase on their current salary and \$500.
- Any FT employees below \$15 per hour will receive an additional adjustment to bring them to \$15.
- New minimum starting salary for FT positions will be \$14 per hour, which puts us on track to be at \$15 prior to the 2026 required implementation date.
- PT student employees are increasing to \$11 per hour.



Thank you for your innovation, dedication unwavering commitment to our students

- Minimum salaries in all ranges are being raised by \$500.
- Other PT staff will be re-appointed at the new minimum or with a 1.5% increase, whichever is higher.
- All full and part time faculty and staff hired by the specified dates will qualify for additional one-time supplements offered in Fall 2022 and Spring 2023.



Thank you for your innovation, dedication unwavering commitment to our students

• Adjuncts will receive compensation \$100 for courses cancelled within 7 calendar days of the start date

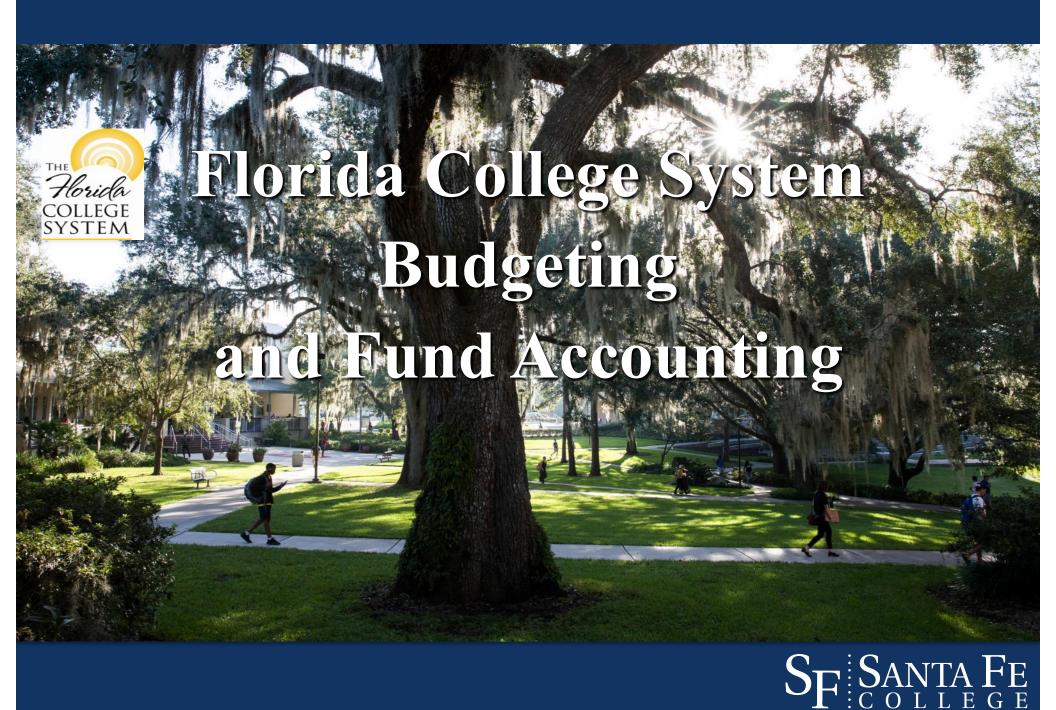
• Continuation of 100% paid health benefits



Thank you!!

VP Andy Barnes
Our shared governance leaders
Our Provost and Vice President's
And everyone who has contributed to the
development of this budget





Fund 1 - Current Unrestricted

Current Funds

- <u>1 Unrestricted</u>
- 2 Restricted
- 3 Auxiliary
- 5 Scholarships

Non-Current Funds

- 4 Loan and Endowment
- 6 Agency

Plant Funds

- 7 Unexpended Plant
- 8 Debt Services
- 9 Investment in Plant



Fund 1 - Current Unrestricted

Operating Budget

Sources of Funds (Revenues)

State	Tuition and Fees	Other
General Revenue	Tuition	Contracted Instruction
(Sales, Corporate Taxes)	(Resident & Non-Resident)	
Lottery	Laboratory	Indirect Cost Recovery
(EEFT: Educational Enhancement Trust Fund)		(Significant Increase due to HEERF)
	Technology	Inter-Fund Transfers
	Distance Learning	Interest Earnings
	Access Fee	Use of Facilities
	Testing Fee	Fiscal Agent Fees
		Instructional Agreements



Performance Based Incentive Funding

Student Success Incentive Funds

2022-2023 Performance funding is Comprised of two separate components

- 2+2 Success Incentive Funds
- College Work Florida Incentive Funds



2022-2023 Incentive Funds

2+2 Student Success Incentive Fund Pay for Key Student Achievements or Outcomes

Measure 1 - Critical Year-One Course Completions

a-Number of high school students passing ENC 1101 (dual enrollment)

b-Number of FTIC AA Degree students passing ENC 1101 (standard enrollee)

c-Number of high school students passing a Gateway Math Course (dual enrollment)

d-Number of FTIC AA Degree students passing a Gateway Math Course (standard enrollee)

Measure 2 - Retention

a-Number of Fall FTIC AA Degree students (Year 1) found retained in Year 2 (Fall, Spring, OR Summer semester)

b-Number of students retained in Measure #2a who completed at least 24 credits (C or better)

Measure 3 - On-Time Graduation

a-Number of AA Degree graduates who completed within 150% of Calendar Time

OR

b-Number of AA Degree graduates who completed within 200% of Calendar Time

Measure 4 - Transfer to Bachelor Degree Program

a-Number of AA Degree graduates found enrolled in a Bachelor's Degree program within one year of completing their AA degrees



2022-2023 Incentive Funds

College Work Florida Incentive Fund Pay for Key Student Achievements or Outcomes

Measure 1 - On-time Completion

a-Number of Workforce Education* graduates who completed within 150% of calendar time

OR

d-Number of Workforce Education* graduates who completed within 200% of calendar time

Measure 2 - Job Placement

a-High Skill/High Wage Earnings - Number of Workforce Education graduates* found continuing their education OR employed within one year of graduation with wages equal to or greater than the High Skill/High Wage entry level threshold for the corresponding Workforce Development Region

OR

b- **High Demand Occupations** - Number of Workforce Education graduates* **NOT** found in Measure #2a who completed programs linked to occupations on the Statewide or Regional Demand Occupations Lists **AND** were found employed (any wage level) within one year of graduation

*Workforce Education Graduates include the following credentials:

Certificates (PSVC)/College Credit Certificates (CCC); Applied Technical Diploma (ATD); Advanced Technical Certificate (ATC); Associate of Science (AS); Associate of Applied Science (AS); Bachelor of Science (BS); and Bachelor of Applied Science (BAS) degree.



2022-2023 Performance Funding Allocation

Performance Funding History

	· · · · · · · · · · · · · · · · · · ·	
•	2018-19 Performance Funding Model State Investment	\$2,850,691
•	2019-20 Performance Funding Model (2+2 and Workforce)	\$1,179,851
•	2020-21 Performance Funding Model (2+2 and Workforce)	\$1,116,678
•	2021-22 Performance Funding Model (2+2 and Workforce)	\$ 994,006
•	2022-23 Performance Funding Model (2+2 and Workforce).	\$1,106,354



Florida College System Funding

The Florida College System - Summary Budget Side-by-Side March 10, 2022

	2021-22	2022-23
		House Bill 5001
		Conference Report
Funding Category	Current Year Budget	March 10, 2022
Program Fund	1,293,398,723	1,396,604,363
Non-Program Fund Appropriations	54,076,322	123,476,322
Performance-Based Incentives	14,000,000	14,000,000
Commission on Community Service	983,182	983,182
Total State Funds	1,362,458,227	1,535,063,867
\$ Increase Over Prior Year		172,605,640
% Increase Over Prior Year		12.7%
Tuition Increase	0%	0%



Florida College System Highlights

Florida College System Funding (HB 5001)

Florida College System - Total funds of \$1.54 billion (+12.7%)

- FCS Program Fund
 - \$50.7 million for projects and operational support
 - \$25 million for Student Success Incentive Funds Realignment
 - \$30 million for Tier-Based Funding Model
- \$30 million for Student Success Incentive Funds
 - \$10 million for Work Florida
 - \$20 million for 2+2
- \$14.5 for Postsecondary Academic Library Network
- \$14 million for Performance-Based Incentive funds for Industry Certifications
- \$20 million for Open Door Grant Program
- \$59 million for the PIPELINE and LINE



FCS Program Funds by Source and FTE

The Florida College System Program Fund Appropriations by Source and Per FTE Student Lower and Upper Levels Combined

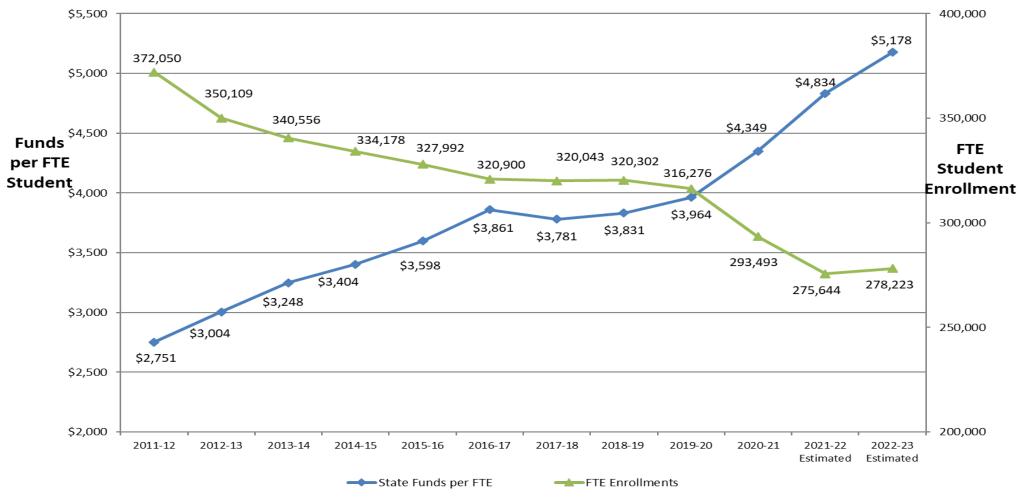


Note: Amounts reflect appropriations for Community College Program Fund/Florida College System Program Fund (CCPF/FCSPF) and Performance-Based Incentives from 2011-12 through 2022-23. State funds include General Revenue (Recurring and Non-Recurring) and Educational Enhancement Trust Fund. Tuition includes out-of-state fee and technology fees. Tuition amounts for 2021-22 and 2022-23 are estimated based on 2021-22 FTE-2A. *Totals may not add due to rounding*.



FCS FTE Compared to State Funds per FTE

The Florida College System Comparison of FTE Students to State Operating Fund Appropriations per FTE, Lower and Upper Levels Combined

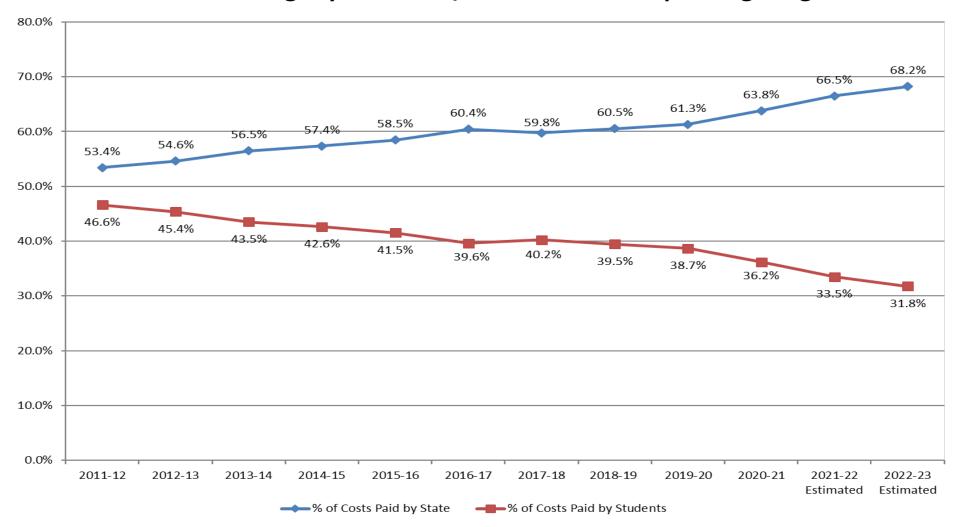


Note: All years reflect actual FTE and appropriations, except 2021-22 and 2022-23, which reflects estimates based on 2021-22 FTE-2A. State funds include GR (Recurring and Non-Recurring) and EETF.



State/FCS Student Share of Program Funds

The Florida College System State/Student Share of Operating Budgets



Note: All years reflect actual FTE students and appropriations, except 2021-22 and 2022-23, which reflects estimates based on 2021-22 FTE-2A. Total program funds include GR (Recurring and Non-Reucring), EETF, and Tuition. Tuition includes out-of-state fees and technology fees.



FL College System: FEES 2021-22

RESIDENT STUDENTS FEE PER CREDIT HOUR

FEE FER CREDIT HOOK						
COLLEGE	TUITION	STUDENT FINANCIAL AID FEE	STUDENT ACTIVITY FEE	CAPITAL IMPROVEMENT FEE	TECHNOLOGY FEE	TOTAL
Gulf Coast State College*	72.92	3.65	7.29	7.29		94.80
North Florida College***	76.00		6.50	8.20	-	99.80
Tallahassee Community College	76.80		5.35	11.00	•	100.83
Palm Beach State College	76.80	3.84	5.78	10.62	-	100.83
Santa Fe College	76.92 77.98	3.83	7.80	8.66		101.00 101.77
Chipola College*	77.96 78.84	5.50		8.00		101.77
Florida Gateway College*	78.94	5.53	6.25	7.89		102.00
Daytona State College	78.94	3.86	7.72	7.89		102.32
State College of Florida, Manatee-Sarasota	79.22	3.80	7.72	7.72	-	102.38
Valencia College	82.66	3.83	7.88	5.67	-	102.48
Indian River State College	81.21	4.06	5.00	9.50	-	103.06
Hillsborough Community College	80.45	4.08	7.23	8.23		103.85
Eastern Florida State College	78.84	3.46	7.23	9.88		103.85
	82.77	3.46				
Northwest Florida State College*			0.00	13.52		104.01
Seminole State College of Florida	79.78	3.00	7.88	9.48		104.08
South Florida State College*	79.18	5.54	7.92	7.92	-	104.52
Pensacola State College	79.20		7.92	9.54	-	104.58
Florida State College at Jacksonville	82.78	4.14	4.15	9.67	4.14	104.88
Pasco-Hernando State College	76.57	3.83	7.66	13.29		105.18
St. Johns River State College*	78.84	3.51	7.88	11.83		106.00
College of the Florida Keys*	82.78	4.14	8.28	9.88		109.22
Lake-Sumter State College*	81.20		7.56	11.88		109.73
Polk State College	82.78	4.14	8.28	11.88	+	111.22
Florida SouthWestern State College	81.21	4.07	8.13	13.88		111.36
St. Petersburg College	80.94	4.04	7.63	15.10	-	111.75
Broward College	82.00		8.20	13.50		111.90
College of Central Florida	82.78	4.14	8.28	13.58		112.92
Miami Dade College	82.78	4.14	8.28	15.88	4.14	115.22



BUDGET LEGISLATION

- *HB 5001 General Appropriations Act (GAA)
- **❖ HB 5002 Implementation Bill**
- **♦ HB 5007 FRS Bill**



OTHER LEGISLATION

2022 FCS Implementation

	May require review of local policy and/or procedure	May require data or information to be submitted to the state
Dual Enrollment (SB 2524*)	Yes	Yes; information currently collected
Uniform Award of Credit for Law Enforcement Training (HB 3)	Yes	Not anticipated
Statewide Course Numbering System (SB 7044)	Yes	Possibly; information on faculty committees
Institutional Accreditation (SB 7044)	Yes	Yes; quarterly reports on progress
Textbook Affordability (SB 7044)	Yes	Yes; beyond current information collected
Open Educational Resources (SB 2524*)	Possibly	Yes; for OER grant recipients
Open Door Grant Program (SB 2524*)	Yes	Yes; information currently collected
Linking Industry to Nursing Education (LINE) (SB 2524*)	If applicable	If applicable
Prepping Institutions, Programs, Employers, and Learners through Incentives for Nursing Education (PIPELINE) (SB 2524*)	Not anticipated	Not anticipated
Nursing Data Collection (SB 2524*)	Not anticipated	Yes; information currently collected
Education for Student Inmates (SB 722*)	Possibly	Yes; through current reporting mechanism
Fee Waivers/Exemptions (HB 45*, HB 1577, SB 7034)	Yes	Yes; through current reporting mechanism
Individual Freedom (HB 7)	Yes	Not anticipated
Drone Usage (SB 2512)	If applicable	If applicable





BUDGET PLANNING



SF SANTA FE

PROCESS

- Budget Process begins with the Strategic Planning discussion at each Trustee Meeting
 - February Budget Calendar and Manual Published in February on Office for Finance website and is driver for budgeting information and activities
 - Continuation budget worksheets provided to each division with an area to make requests and provide support
 - Each division with help from campus at large provides input into the request process



PROCESS

- All requests are compiled and returned to the President's Leadership Team for prioritization and consideration for funding
 - Requests are categorized as recurring or nonrecurring
- Funding is dependent upon priority, alignment with Strategic Initiatives, and type of funding available
- Results are compiled and presented to the Board of Trustees at a budget workshop and for approval in June



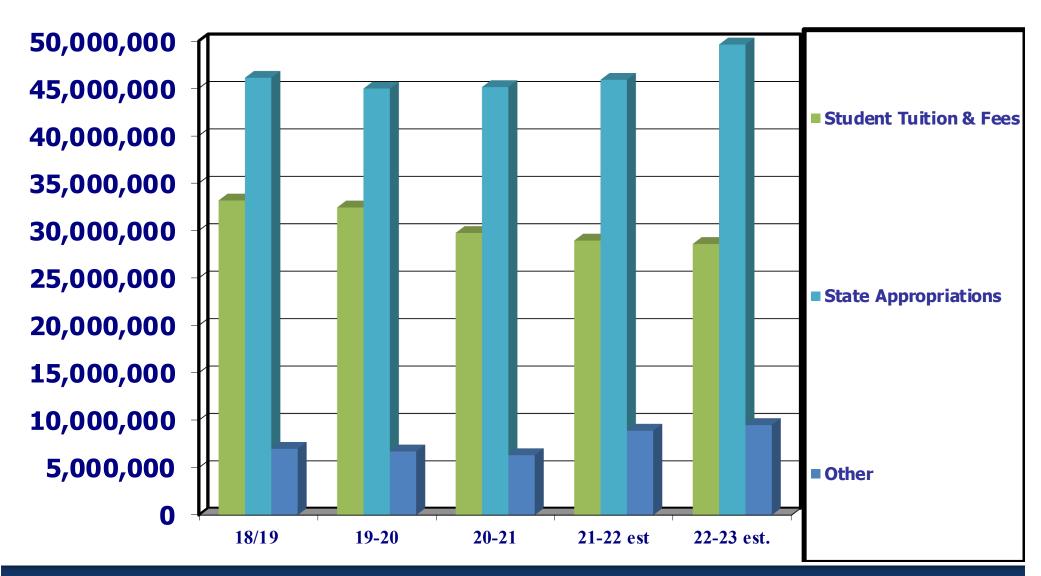
OPERATING BUDGET (Fund 1) COMPONENTS

- Revenue
 - ~ By Source
- Expenditures
 - ~ By Function
 - ~ By Category
- Recurring vs. Non-Recurring
- Reserves
 - ~ Contingency
 - ~ Designated
 - ~ Fund Balance



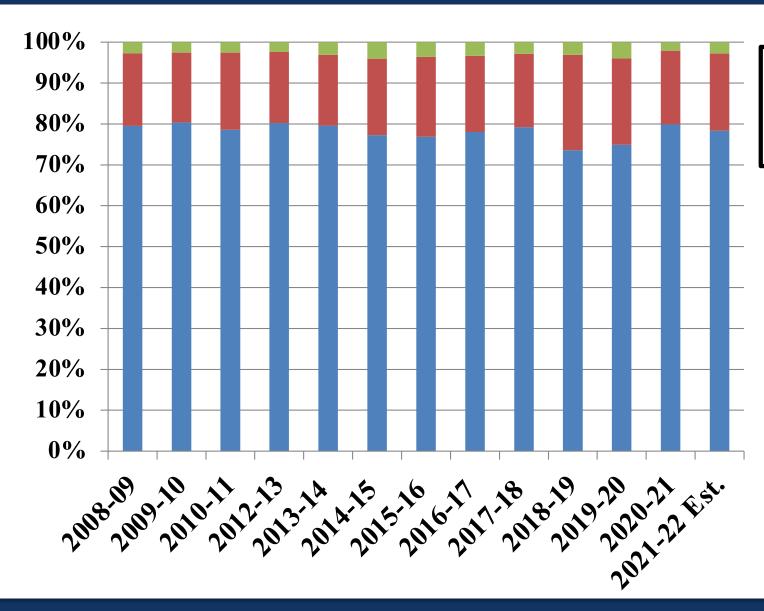


ACTUAL OPERATING REVENUE





ACTUAL EXPENDITURES



- Capital Outlay
- **Current Expense**
- Salary & Benefits

SF SANTA FE

2022-23 BUDGET

Overview



SUMMARY of Funds Available

2022-2023

Projected Revenue:

\$87,692,973

Estimated carry forward (Fund Balance) from prior years above 5 and 2% budgeted FB:

\$12,820,733

Total Est. Funds Available to Budget

\$100,513,706

5% and 2% Required 2022-23 Fund Balance

\$ 7,565,548



Fund 1 - Current Unrestricted

Operating Budget

Est. Beginning Fund Balance July 1, 2022		\$20,386,281	
Plus:	Revenue	\$87,692,973	
Less:	Expenditures	\$ 95,375,120	
Equals	s: Ending June 2023 Fund Balance		

5% Statutory and 2% Board Rule

Designated Fund Balance



\$7,565,548

\$5,138,548

\$12,704,134

Budgeted

Fund 1 - Current Unrestricted

SUMMARY of MAJOR BUDGET EXPENDITURE IMPACTS 2022-2023

- Continuation (Base) 2022-2023 "Recurring" Budget \$83,578,538
 Moved HEERF to non-recurring to represent actual enrollment trends
- Salaries and Benefits

 Increase Health Insurance Rates 	\$374,205
 FRS Rate Increases 	\$464,988
Salary Increase	
Faculty Salary study phase II	\$1,438,061
 Recurring Staff Increases. 	\$761,030
 Total Salary and Benefits Investment 	\$3,038,284
 Reductions (Position Control Review, Turnover, etc). 	- \$ <u>2,538,596</u>
Total Increase to Personnel Recurring Budget over 2021-2022	\$499,688



REVENUE

Student Tuition and Fees and State Support







REVENUES

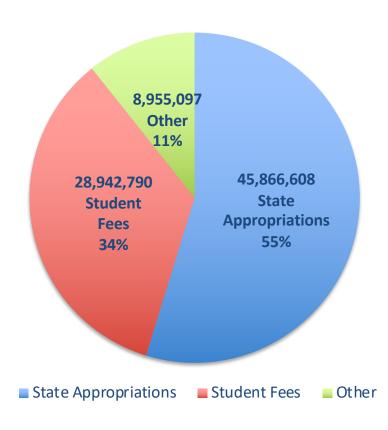
Major Changes in 2022-2023 Recurring Revenues

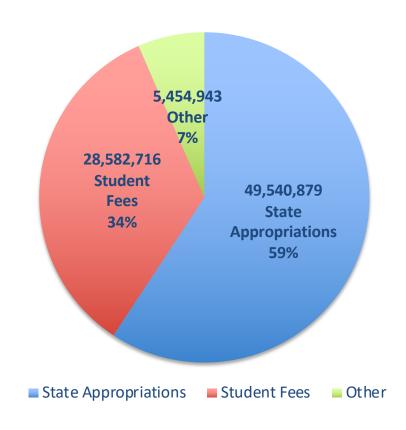
	2021-2022	2022-2023	\$ Change
• State Appropriations	\$ 44,452,602	\$ 47,984,525	\$ 3,529,923
• Performance Funding	1,414,006	1,556,354	142,348
• Student Fees	28,942,790	28,582,716	<360,074>
• All Other	8,955,097	5,454,943	< <u>3,500,154></u>
TOTAL	<u>\$ 83,764,495</u>	\$ 83,578,538	<u>\$ <185,957></u>

TOTAL RECURRING REVENUE BY SOURCE

2021-2022

2022-2023







SUMMARY of Fund 1 BUDGET

REVENUE SOURCES

Total Estimated Recurring Funds Available: \$83,578,538

Sources:

• 2021-2022 beginning revenue budget	\$ 83,764,495
• Increase/decrease State appropriations	3,672,271

 Net Change in Student Fees 	<360,074>
--	-----------

 Net change other sources 	
--	--

<3,500,154>

Est. Non-Recurring Funds Available:

- HEERF Stimulus
- Fund balance in excess of 7%
- Statutory 5% and 2% Board Designated
- Est. Designated Technology Fee carry forward

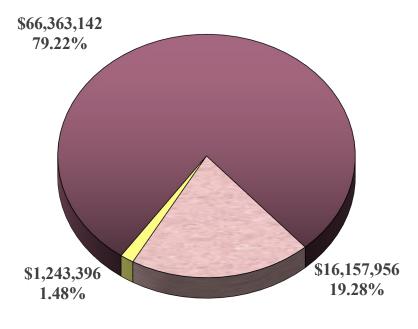
\$ 20,286,281

\$ 4,114,435 12,420,733 7,565,548 400,000

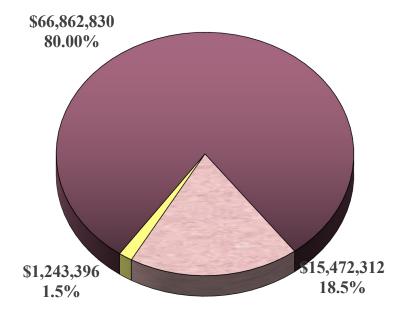


RECURRING EXPENDITURES

Budgeted Expenditures by Category 2021-2022 2022-2023



2021-2022 \$83,764,495



2022-2023 \$83,578,538



Personnel



Current Expense

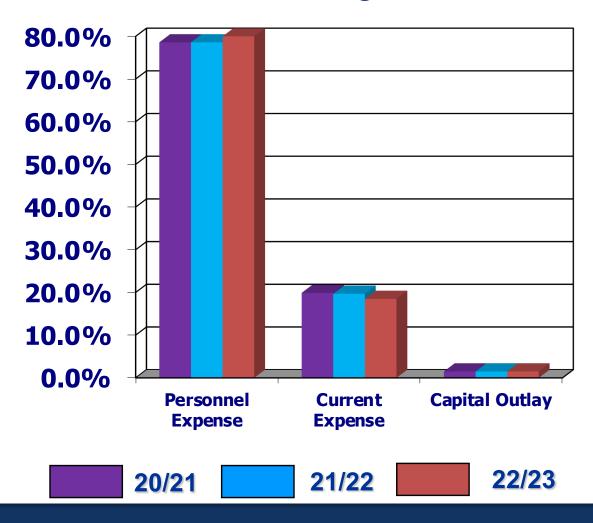


Capital Outlay



RECURRING EXPENDITURES

Comparison of Budgeted Recurring Expenditures by Category FY 2020/2021 through FY 2022/2023





Higher Education Emergency Relief Summary

		Estimated Expenditures	2022-23
	Budget	to Date	Estimate
Institutional	28,749,700.00	13,872,702.00	14,876,998.00
Student	21,769,490.00	17,690,493.00	4,078,997.00
Title III/SIP	1,715,055.00	-	1,715,055.00
Total	52,234,245.00	31,563,195.00	20,671,050.00



SANTA FE COLLEGE

2022-2023





2022-2023 Projected Auxiliary Budget

Auxiliary Fund (Fund 3) Budget for Fiscal Year 2022-2023

Revenue

High School Dual Enrollment Non-Reimbursable Meals

Seahorse Key Investment

Use of Non-recurring funds

<u> </u>		
Commission/Rent/Revenue	\$	770,537
Interest		2,500
Total Funds Availa	ble <u>\$</u>	773.037
Expenditures		
General Operational/Adminstrative	\$	159,730
UF Tuition Exchange Program (900 Hrs &@ 106.77/ch)		96,093
SF Student Hardship Funding		25,000
SF EE/Dependent Waivers (900 Hrs @ 98.27ch)		88,443
Non-Mandatory Transfers to Fund 1 for Prom/PR & Hospitality		260,400
Non-Mandatory Transfer to Fund 1 for Custodial Services		38,500
Non-Mandatory Transfers Fund 5 for Student F/A Scholarships		250,000
Misc items to add to interior of Food Court; Misc Capital purchases/replacements; Interior and		
Exterior Renovations; Pay for Print Equipment		9,500

Total Proposed Allocation \$ 773.037



15,000

(199,629)

30,000

SANTA FE COLLEGE

2022-2023

Student Financial Aid Fee used for Board Scholarships

(**Fund 5**)



2020-2021 Projected Student Financial Aid Fee Budget

Revenue		Projected
Financial Aid Fees Financia Aid Fees BAS	\$	1,139,215 71,000
HEERF Support		209,676
Transfers from Auxilliary		250,000
	Total Revenue <u>\$</u>	1,669,891
Expenditures		
Athletic Scholarships	\$	500,000
Athletic Stipends		155,025
Creative Arts		97,800
Baccalaureate Scholarships		18,960
Santa Fe Scholarship (Need Based)		159,900
Need Based Scholarship		350,000
Merit Based Scholarship(Honors)		70,200
Student Government Scholarships		28,080
Academic Teams Scholarships		14,040
College Achievement Program		140,400
Public Service Scholarship		30,186
Career & Technical Education Scholarships		63,180
Student Ambassador Scholarships		31,320
Student Ambassador Scholarships-Wages		10,800
· · ·	tal Expenditures <u>\$</u>	1,669,891



SANTA FE COLLEGE 2022-2023

Projected Activity and Service



(Fund 2)





2022-2023 Student Activity and Service Fee Budget

Carry-Forward	424,454
Revenue	
Estimated Activity and Service Fee	1,823,201
Transportation Access Fee	730,000
HEERF Support	320,616
Other Sales and Service	6,000
	3,304,271
Expenditures	
Transit Services Agreement	730,000
Student Life	889,163
Upper Division Co-Curricular	17,830
Student Leadership Development	9,585
Student Healthcare Center	160,000
Cultural Activities and Programs	4,300
Civic Engagement and Service	8,850
My Brother's Keeper	4,165
Student Activities	10,425
Alcohol Awareness	1,950
Student Government	75,290
Educational Centers	7,300
Intramurals	8,430
Fitness Center	42,035
Athletic Tournament Travel	30,390
Athletic Administration	893,882
Baseball	21,285
Softball	21,285
Men's Basketball	15,830
Women's Basketball	15,830
Volleyball	15,830
	2,983,655
Projected Carry-forward June 30, 2023	745,070





2022-2023





Salary Changes



Salary and Benefit Recommendations to the District Board of Trustees



- Health Insurance Full-time employee benefit college covers 100% of cost
 - Cost to College averages \$9,361 per employee per year.
- Life Insurance Full-time employee benefit college purchase coverage at 1.5 X Annual Base Salary paid 100% by College.
- Sick and Vacation Leave Board of Trustees offers maximum earnings set forth in statute up to 42 days.
- Designation of Holidays Board authorizes an average of <u>22</u> PAID College Holidays



- Sick Leave Pool Program
- Terminal Leave Payouts Maximum for payouts limited by statutes. Board of Trustees determines payout up to maximum and currently SF pays at maximum limits.
- Holiday pay (non-exempt staff) Authorized by Board of Trustees to be paid at time and ½ times hourly rate of pay for hours worked plus paid hourly rate of pay for the holiday of 8 hours, which is above what law requires.



- Santa Fe College Fee Waivers for Full-time Employees and Dependents and Part-time faculty. Total expense to college:
 - AA degree taking 60 credit course hours \$5,896.20
 - BAS degree taking 60 credit course hours \$7,004.40
- UF Fee Waivers available each term for:
 - Full-time employees and their dependents
 - Part-time faculty (after 18 CH taught at SF)
 - Part-time professional/career service (after 2080 hours worked)



- Professional Development Scholarships/Opportunities for full and part-time employees
- Wellness Program for all employees
- Employee Assistance Program for full and part time employees offering free confidential access to a multitude of programs and services aimed at increasing happiness and healthiness
- Unlimited access to regional transit service (RTS) with valid SF ID for all SF employees
- Free Parking (Average Cost per Employee at UF \$612)
- Senate and Career Service Councils (Shared Governance)
- Grievance Policy and Procedure



Questions? Please contact Andy Barnes at

Andy.Barnes@sfcollege.edu 352-395-5208

